CYCLE POW

AGM

6SB5C

Rechargeable AGM Sealed Lead Acid Battery

SPECIFICATIONS						
Nominal Voltage		6V				
Nominal Capacit						
20 hour rate	(0.250A to 5.25V)	5Ah				
10 hour rate	(0.475A to 5.25V)	4.75Ah				
5 hour rate	(0.850A to 5.1V)	4.25Ah				
1C	(5A to 4.8V)	2.83Ah				
3C	(15A to 4.8V)	2Ah				
Weight		Approx. 830g				
Internal Resistant	ce (at 1KHz)	Approx. 19mΩ				
Maximum Discha	rge Current (5 secs)	75A				

Charge Methods at 25°C	
Cycle Use	

Charging Voltage Coefficient -5.0mV/°C/Cell

Maximum Charging Current

Standby Use

Float Charging Voltage Coefficient -3.0mV/°C/Cell

Operating Temperature Range

Charge -15°C to 40°C Discharge -15°C to 50°C -15°C to 40°C Storage

Charge Retention (Shelf Life) at 20°C

1 month 92% 3 months 90% 6 months 80%

Case Material ABS UL94 HB

Termination F1 (Faston Tab 187)

Classified as a non-spillable battery. Approved for transportation by:

- Air (IATA/ICAO provision A67)
- Road

Design Life

• Sea (per IMDG Special Provision 238)

Barcode



3-5 Years

7.20V to 7.50V

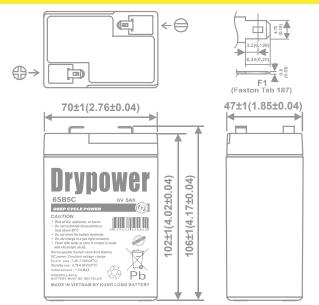
1.5A

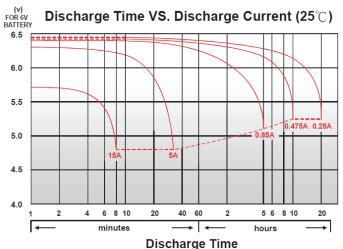
6.75V to 6.90V



DIMENSIONS

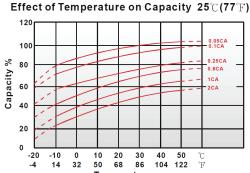
mm (inch)

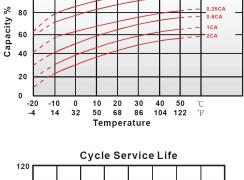


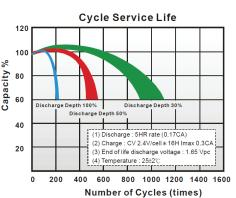


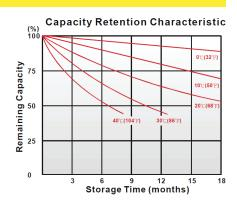
Drypower

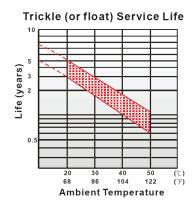
CHARACTERISTICS CHARTS











FEATURES & BENEFITS

- ♦ Industry leading 99.99% pure lead content for superior service life and dependable performance.
- Special grid frame alloy design with outstanding anti-corrosion performance.
- Maintenance free technology and non-spillable design.
- Suitable for use in any orientation (except inverted) for use in hard to reach locations.
- Higher percentage of tin content compared with the industry standard. Tin extends battery standby life by minimising sulphation (corrosion) especially at higher temperatures.
- Manufactured by Kung Long Battery (KLB) at facilities in Taiwan and Vietnam. KLB is a leading manufacturer and complies with relevant international quality standards including ISO9001, CE ETL9000, UL1989, OHSAS18001 and ISO17025. KLB supports Green Sustainable supply chain practices.









PERFORMANCE DATA

Discharge Rates in Watts to Various End Voltages at 25°C (77°F)								
Time	End Voltage	1.85V	1.80V	1.75 V	1.70V	1.67V	1.65V	1.60V
5	min	24.5	27.6	29.9	31.9	33.2	34.2	35
10	min	17.5	19.8	21.1	22.1	22.7	23.2	23.7
15	min	14.5	16.1	16.7	17	17.2	17.4	17.5
30	min	8.43	9.42	9.81	9.99	10.1	10.2	10.3
60	min	4.33	4.91	5.28	5.59	5.71	5.82	5.9
120	min	2.55	2.85	2.99	3.09	3.16	3.22	3.28
180	min	2.03	2.24	2.34	2.42	2.47	2.52	2.55
240	min	1.65	1.78	1.85	1.91	1.95	1.98	2.01
300	min	1.5	1.61	1.65	1.69	1.72	1.75	1.77
600	min	0.881	0.94	0.968	0.99	1.00	1.01	1.02
1200	min	0.445	0.482	0.513	0.525	0.532	0.530	0.543

Discharge Rates in Amperes to Various End Voltages at 25°C (77°F)								
Time	End Voltage	1.85V	1.80V	1.75V	1.70V	1.67V	1.65V	1.60V
5	min	15.8	18.1	19.5	20.1	20.4	20.6	20.8
10	min	10.8	12.1	12.3	12.5	12.6	12.7	12.8
15	min	7.79	8.47	8.97	9.19	9.26	9.34	9.42
30	min	4.52	5.09	5.26	5.41	5.47	5.52	5.57
60	min	2.43	2.69	2.81	2.93	2.97	3	3.03
120	min	1.36	1.48	1.55	1.57	1.6	1.62	1.64
180	min	1.12	1.18	1.22	1.24	1.25	1.26	1.27
240	min	0.86	0.918	0.943	0.97	0.978	0.985	0.992
300	min	0.799	0.836	0.85	0.862	0.868	0.873	0.878
600	min	0.448	0.466	0.478	0.487	0.492	0.496	0.501
1200	min	0.228	0.242	0.25	0.256	0.259	0.262	0.265

All data on the spec. sheet is an average value:

The tolerance range: $X < 6min (+15\% \sim -15\%)$, $6min \le X < 10min (+12\% \sim -12\%)$, $10min \le X < 60min (+8\% \sim -8\%)$, $X \ge 60min (+5\% \sim -5\%)$

Aug2020

Performance may vary depending on application. All specifications are correct at time of creation. All specifications and operation conditions contained in this datasheet are subject to change or improvement without prior notice to the user. This data is for evaluation purposes only. No guarantee is intended or implied by this data. For clarification and updated information, please contact us.